MILITARY GRADE 10BASE-T INTERFACE MODULE





- Fully integrated 10BASE-T module for adapter, hub, and motherboard applications.
- Designed to meet IEEE802.3i-1993 10BASE-T specifications.
- Low profile surface mount package
- 235°C peak infrared reflow temperature rating
- Storage Temperature: -55°C to +125°C.
- Parts can be screened to MIL-T-21038 and other military specific requirements

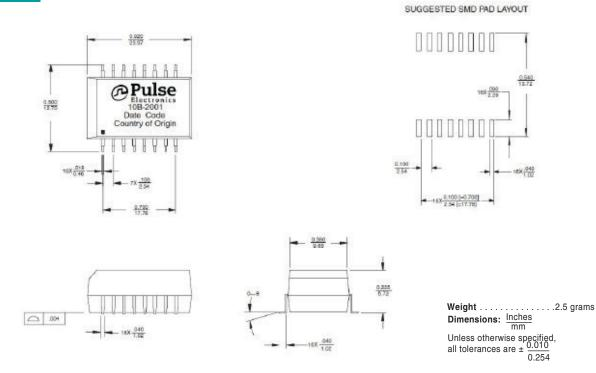
Electrical Specifications @ 25°C — Operating Temperature -40°C to +85°C												
Part Number	Insertion Loss 1-10MHz (dB max) ¹	Attenuation XMIT (dB min)¹			Return Loss 5 to 10 MHZ (dB min)		Crosstalk (dB min)		Common Mode Rejection (dB min)			Pri-Sec Isolation (Vrms min)
		30 MHz	50 MHz	50 MHz	100 ohms	98 ±13 ohms	5-10 MHz	5-10 MHz	50 MHz	100 MHz	200 MHz	
10B-2001	-10	-30	-35	-35	-18	-15	-35	-60	-55	-50	-45	1500

NOTES:

- 1. Receive and transmit sides meet IEEE 8023i-1993 specification, transmit side is enhanced for FCC/VDE class B system emissions requirement.
- 2. Specifications reflect filter sections, additional attenuation is due to pre-distortion resistors.
- 3. A RoHS compliant version part is available. (10B-2001NL)

Mechanical

10B-2001



pulseelectronics-milaero.com M156.D (11/17)

MILITARY GRADE 10BASE-T INTERFACE MODULE



Application Notes

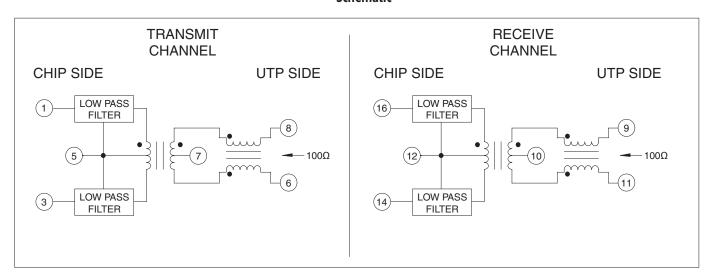
2

The module contains low pass filters, isolation transformers, and common mode chokes. These components provide impedance matching, equipment isolation, and EMI compression to comply with IEEE requirements. User compliance with FCC/CSPR class B requirements can be achieved by applying rigorous design guidelines to suppress noise mechanisms.

Attention to high frequency signal paths, proper PCB grounding techniques, and component placement is critical. Pins 5 and 12, when grounded, provide noise return paths.

At least one of these (typically pin 12) must be coupled with bypass capacitor. Recommended module orientation with respect to RJ45 connector is illustrated in the application circuit. Output pins 6 through 11 should be routed with short, matched traces to the connector for optimum EMI performance. The robust mechanical package withstands IR reflow temperatures up to 235°C. Compliant leads provide excellent solder-joint reliability with K.002 coplanarity. Modules are shipped in tubes.

Schematic

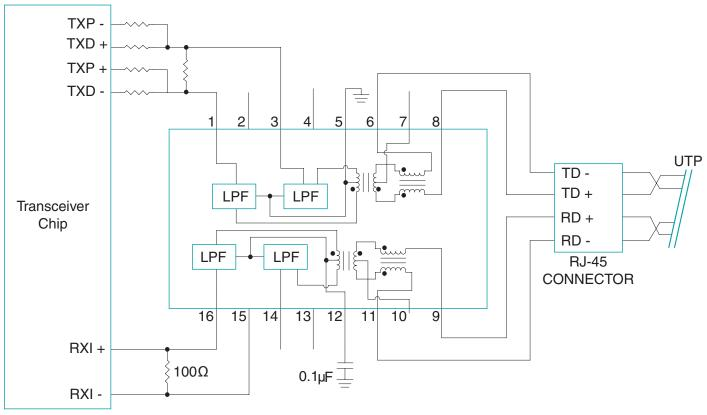


pulseelectronics-milaero.com M156.C (11/17)

MILITARY-GRADE 10BASE-T INTERFACE MODULE



Typical Application Circuit



Note: Resistors included in module

For More Information

For More Info	rmation				
Pulse North America	Pulse Europe	Pulse China Headquarters	Pulse North China	Pulse South Asia	Pulse North Asia
Headquarters	Zeppelinstrasse 15	B402, Shenzhen Academy of	Room 2704/2705	135 Joo Seng Road	3F No. 198, Zhongyuan Road
Two Pearl Buck Court	71083 Herrenberg	Aerospace Technology Bldg.	Super Ocean Finance Ctr.	#03-02	Zhongli City
Bristol, PA 19007 U.S.A.	Germany	Aerospael 10th Kejinan Road High-Tech Zone Nanshan District Shenzhen, PR China 518057	2067 Yan An Road West Shanghai 200336 China	PM Industrial Bldg. Singapore 368363	Taoyuan County (32068) Taiwan
Tel: 215 781 6400	Tel: 49 7032 7806 0	Tel: 86 755 33966678	Tel: 86 21 62787060	Tel: 65 6287 8998	Tel: 886 3 4356768
Fax: 215 781 6403	Fax: 49 7032 7806 12	Fax: 86 755 33966700	Fax: 86 2162786973	Fax: 65 6287 8998	Fax: 886 3 4356823

Performance warranty of products offered on this data sheet is limited to the parameters specified. Data is subject to change without notice. Other brand and product names mentioned herein may be trademarks or registered trademarks of their respective owners. © Copyright, 2017. Pulse Electronics, Inc. All rights reserved.

pulseelectronics-milaero.com M156.C (11/17)